

NARST 94TH ANNUAL INTERNATIONAL CONFERENCE

Science Education, a Public Good for the Good of the Public?

Research to *Empower*, *Evoke*, and *Revolutionize*

April 7-10, 2021



Registration

Total Registration: 1273

Regular Member: 615

Student Member: 371

Non-Member: 231

Non-College Educator: 33

UNDP: 21

Emeritus: 2

44 Countries Represented

Top 5: USA (1024), Israel (49), Germany (33), Canada (27), UK (13)

All 50 States Represented

Top 5: CA (87), FL (68), NC (60), GA (57), MI (56)

Pre-Conference Workshops

Pre-Conference Workshop 1: 45

Pre-Conference Workshop 2: 103

Pre-Conference Workshop 3: 48

Pre-Conference Workshop 4: 68

Pre-Conference Workshop 5: 48

Pre-Conference Workshop 6: 30

Pre-Conference Workshop 7: 63

Estimated Revenue

Total Registration Revenue: \$193,814

Total Sponsorship Revenue: \$1,950

Members: \$102,680

Non-Members: \$55,584

Students: \$35,650

Estimated Expenses

Estimated Total: \$104,599

Open Water (3rd-party host): \$58,699

Conference Production/Implementation: \$14,175

Interpreters: \$4,900

Graphic Design (Ads, 2022 theme): \$9,804

Award Supplies: \$1,021

Speaker Fees: \$3,500

Registration Processing (Merchant Fees): \$12,499

OpenWater Stats

Overall Login:

Total Logged in Users: 1282 (including speakers, staff, exhibitors, attendees)

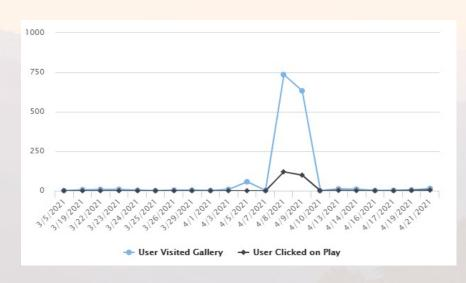
Session Gallery Engagement:

- Almost 30,000 clicks to the session gallery (see daily view in chart below)
- 312 participants attended Welcome, Plenary
 Speaker, & Awards Citations



Poster Gallery Engagement:

 About **1500** clicks to Poster Gallery (see daily view in chart below)

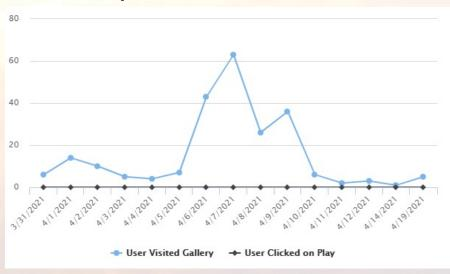


OpenWater Stats Contd.

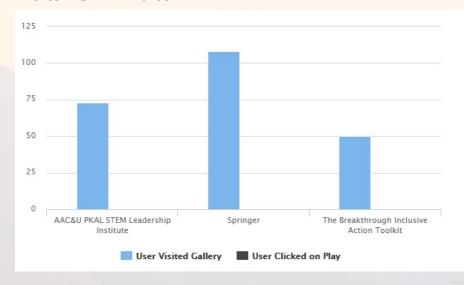
Exhibitor Engagement:

About 140 clicks to the exhibit hall (additional detail in charts below)

Visits Per Day:



Visits Per Exhibitor:



Evaluation Results

Total Responses: 184

Click here to View Full Results